

Collection: Foundation Former name: Kyra 210



Semi-recessed basin, square

This minimalist semi-recessed basin has architectural design features. Ideal for narrow benchtops, it has generous capacity.

Order codes

Old code: SBC-210 Old code: SBC-210-0T Old code: SBC-210-3T 191480 Kyra 210, 1 taphole 191481 Kyra 210, no taphole Kyra 210, 3 tapholes 191482

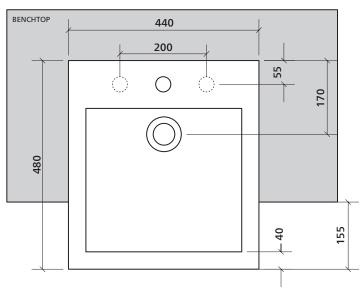
Product details

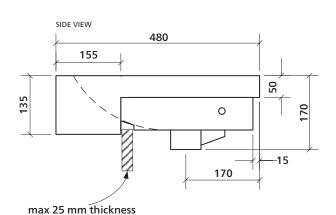
TAPHOLE 0, 1 or 3 tapholes (35 mm diameter). WASTE Suits standard 32 mm waste (not supplied).

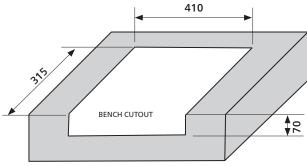
CAPACITY 8 litres. OVERFLOW Has overflow. MATERIAL White vitreous china.

FIXING Use silicone sealant. Do not use epoxy type adhesives.

Always use the actual basin to verify cutout.







Premium Basin Wastes (AVAILABLE SEPARATELY)

POP-OUT BASIN WASTE – WITH CERAMIC CAP AND CHROME BASE

Ceramic Pop-out Basin Waste, White Gloss

(Note: Ceramic caps are also available in other colours and finishes)

kel
d
9



Kyra 210



Basin has integrated

Nanoglaze surface – ultra-smooth,

anti-bacterial, easy to clean.

- All measurements are in millimetres.
- Dimensions are nominal and subject to normal ceramic manufacturing variations of ±5mm.
- Wastes, taps and bottle traps shown in images are not included unless specified.
- Fixing: Use silicone sealant. Do not use epoxy type adhesives.
- Always use the actual basin to verify cutout.
- Specifications may vary without notice as part of our continuous improvement practices.
- Clean with a damp cloth. Do not use abrasive cleaners, liquids or pastes.

kitchen + laundry + bathroom ware