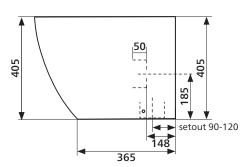
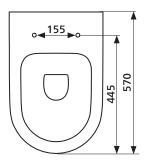


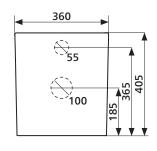
Collection: Elevate

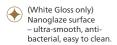
Former name: Arko Floor Mount

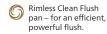












Floor mount toilet suite • Clean Flush, Nanoglaze

Sleek style and efficient performance in a premium space-saving toilet system with hidden cistern and pneumatic flush.

Pan – details:

- Stylish minimalist design, sits flat against wall
- Clean Flush rimless pan design for an efficient, powerful flush
- White vitreous china with nanoglaze surface, easy to clean
- Soft-closing, easy-clean quick release seat with stainless steel pins
- S or P trap

In-wall cistern – details:

- Hidden cistern activated through a premium pneumatic system connected to the flush plate buttons
- Fully insulated with anti-condensation foam to prevent moisture escape
- Easy to install and service through the flush plate
- WELS 4 star 4.5/3L water saving flush

Order codes

WHITE GLOSS Old code: STO-306

PAN AND SEAT ONLY (NO CISTERN)

191764	Arko FM pan, Wh Gloss, Deluxe seat
191761	Arko FM pan, Wh Gloss, Slim seat
191763	Arko FM pan, Wh Gloss, Flat seat
191762	Arko FM pan, Wh Gloss, Classic seat

SUITE WITH C100 CISTERN (80MM THICK)

191768	Arko FM suite, Wh Gloss, C100 cistern, Deluxe seat
191765	Arko FM suite, Wh Gloss, C100 cistern, Slim seat
191767	Arko FM suite, Wh Gloss, C100 cistern, Flat seat
191766	Arko FM suite, Wh Gloss, C100 cistern, Classic seat

SUITE WITH C101 CISTERN (130MM THICK)

191877	Arko FM suite, Wh Gloss, C101 cistern, Deluxe seat
191903	Arko FM suite, Wh Gloss, C101 cistern, Slim seat
191904	Arko FM suite, Wh Gloss, C101 cistern, Flat seat
191905	Arko FM suite, Wh Gloss, C101 cistern, Classic seat

WHITE MATTE

PAN AND SEAT ONLY (NO CISTERN)

192593	Arko FM pan, Wh Matte, Deluxe seat
192594	Arko FM pan, Wh Matte, Slim seat
192595	Arko FM pan, Wh Matte, Flat seat

SUITE WITH C100 CISTERN (80MM THICK)

192596	Arko FM suite, Wh Matte, C100 cistern, Deluxe seat
192597	Arko FM suite, Wh Matte, C100 cistern, Slim seat
192598	Arko FM suite, Wh Matte, C100 cistern, Flat seat

SUITE WITH C101 CISTERN (130MM THICK)

192599	Arko FM suite, Wh Matte, C101 cistern, Deluxe seat
192600	Arko FM suite, Wh Matte, C101 cistern, Slim seat
192601	Arko FM suite, Wh Matte C101 cistern, Flat seat

Product details

PAN Wall faced with rimless Clean Flush pan design.

MATERIAL White vitreous china.

Universal trap, suitable for S or P trap installations. TRAPS Quick release seat with stainless steel hinges, soft closing. SEAT

Variable 90-120 mm using supplied connector. SETOUT

Pan may be bedded with cement base or using silicone sealant. FIXING

Toilet seat options. Our premium toilet seats are made from Thermoset, a rigid, ceramic-like material that is anti-scratch and easy to clean.

Premium Thermoset (UF) **DELUXE SEAT** 40 mm lid profile

- Premium quality
- Easy to clean, anti-scratchRigid, ceramic-like surface
- Made from Thermoset (UF)

SLIM SEAT

- 20 mm lid profile
- Premium quality
- Easy to clean, anti-scratch
- Rigid, ceramic-like surface
- Made from Thermoset (UF)

FLAT SEAT

Flat lid and seat

- Premium quality
- Easy to clean, anti-scratch
- Rigid, ceramic-like surface
- Made from Thermoset (UF)

CLASSIC SEAT

- 40 mm lid profile
- Lightweight, shiny finish
- Easy to clean
- Made from Thermoplastic (PP)



kitchen + laundry + bathroom ware seima.com.au

- Installation shall be in accordance with AS/NZS3500.
- All measurements are in millimetres. Height dimensions are to base of pan. Make allowance for bedding.
- Bedding: Pan may be bedded with cement base or using silicone sealant. Fix pan to floor using a sand cement mixture of 3:1 to a depth of 60mm. Do not use lime or fast-drying cement.
- Bracket fixing: The pan should be bedded with silicone sealant and fixed with the brackets supplied.
- Do NOT use epoxy type adhesives.

Thermoplastic (PP

- Dimensions are nominal and subject to normal ceramic manufacturing variations.
- Specifications may vary without notice as part of our continuous improvement practices.
- Clean with a damp cloth. Do not use abrasive cleaners. liquids or pastes.

Arko Floor Mount Data sheet page 2

Installation types for **FLOOR MOUNT TOILETS**

Standard wall - C100 cistern _ FRONT ACCESS STANDARD WAL Floor mount pan

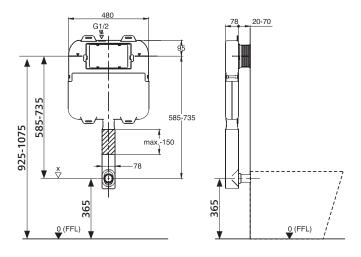
The C100 cistern can be installed within a standard wall, allowing for a cistern thickness of 80 mm. The flush button plate is placed on the wall above the toilet pan (front access). The cistern can be serviced through the flush plate. The C100 cistern can also be used in a nib wall.

TOP ACCESS Nib wall - C101 cistern _ FRONT NIB WAL

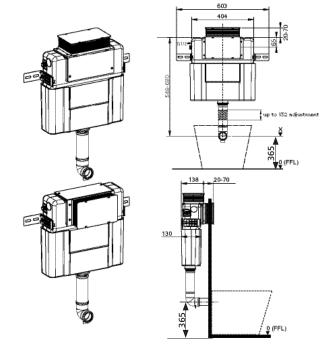
The C101 cistern can be installed within a nib wall, allowing for a cistern thickness of 130 mm. The flush button plate is placed either on the wall above the toilet pan (for front access) OR on the top of the nib wall (for top access).

Floor mount pan

ARKO FLOOR MOUNT pan + C100 IN-WALL SLIM cistern



ARKO FLOOR MOUNT pan + C101 IN-WALL UNDERCOUNTER cistern



SEIMA

kitchen + laundry + bathroom ware

seima.com.au

- Installation shall be in accordance with AS/NZS3500.
- All measurements are in millimetres. Height dimensions are to base of pan. Make allowance for bedding.
- Bedding: Pan may be bedded with cement base or using silicone sealant. Fix pan to floor using a sand cement mixture of 3:1 to a depth of 60mm. Do not use lime or fast-drying cement.
- Bracket fixing: The pan should be bedded with silicone sealant and fixed with the brackets supplied.
- Do NOT use epoxy type adhesives.
- Dimensions are nominal and subject to normal ceramic manufacturing variations.
- Specifications may vary without notice as part of our continuous improvement practices.
- Clean with a damp cloth. Do not use abrasive cleaners, liquids or pastes.