

# **CAPSULE 450**

#### FINISH PRODUCT CODE White CR45D

### LED SHAVING CABINET

SPECIFICATIONS		
WIDTH	450mm	
HEIGHT	900mm	
DEPTH	143mm	
WEIGHT	25kg	
ORIENTATION	Portrait	

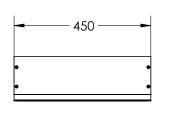
#### LIGHTING SPECIFICATIONS

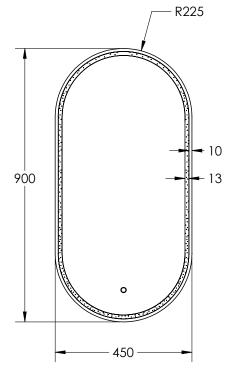
ССТ	6500K – daylight	
CRI	>80	

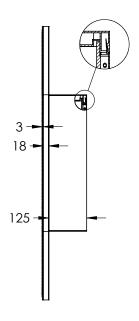
### INSTALLATION

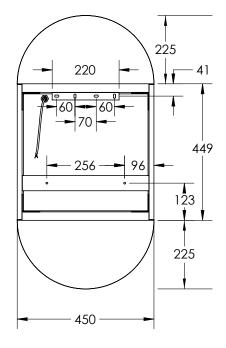
Wall mount Hardwired Input voltage: 220-240v 50Hz Includes wall mount split batten Mounting holes are provided for semi-recessed mounting

FEATURES
Copper Free Mirror
LED Lighting
(Adjustable Colour Temperature)
Frontlit
Touch Sensor
Demister
Soft Close
Concealed Wire Technology
Adjustable Glass Shelf
Single-Sided Mirror Door
Semi-recessable



















Disclaimer: All LED Products requiring hardwiring must be installed by a licensed electrician in accordance with local regulations. Sizes are in mm and nominal and should be checked prior to installation. Actual colours may vary so please check colour samples before ordering. Installation is acceptance of our products.

Installation of faulty, warped, chipped or damaged products will void our warranty.





## **CAPSULE 450**

## LED SHAVING CABINET WITH ALUMINIUM FRAME

SPECIFICATIONS		
WIDTH	454mm	
HEIGHT	904mm	
DEPTH	1 <i>5</i> 0mm	
WEIGHT	20kg	
ORIENTATION	Portrait	

LIGHTING SPECIFICATION	S
------------------------	---

ССТ	6500K – daylight	
CRI	>80	

#### INSTALLATION

Wall mount
Hardwired
Input voltage: 220-240v 50Hz
Includes wall mount split batten
Mounting holes are provided for
semi-recessed mounting

FEATURES	
Copper Free Mirror	
LED Lighting	
(Adjustable Colour 1	Temperature)
Frontlit	
Touch Sensor	
Demister	
Soft Close	
Concealed Wire Tea	hnology
Adjustable Glass Sh	elf
Single-Sided Mirror	Door
Semi-recessable	

904		12	150	450	256
	HI	I H	-	<b></b> H	

454

FINISH

**Brushed Brass** 

Brushed Nickel

Gun Metal

Matte Black

Matte White











Disclaimer: All LED Products requiring hardwiring must be installed by a licensed electrician in accordance with local regulations. Sizes are in mm and nominal and should be checked prior to installation. Actual colours may vary so please check colour samples before ordering. Installation is acceptance of our products.

Installation of faulty, warped, chipped or damaged products will void our warranty.



**PRODUCT CODE** 

CR45D-BB

CR45D-BN

CR45D-GM

CR45D-MB

CR45D-MW