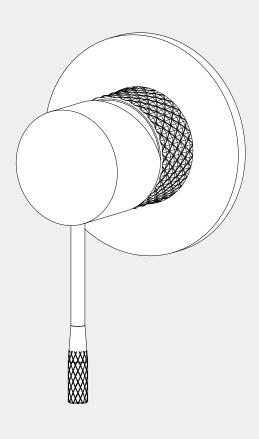
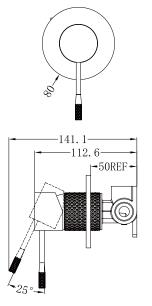
## Opal Shower Mixer 80mm Plate





Versions:202401

#### Drawing



#### Specifications

Watermark License

WM-060073

**Temperature Rating** 

Min 1°C-Max 75°C

Pressure Rating

Min 150kpa - Max 500kpa

#### Packaging Includes

- 1x Mixer Body
- 1x Handle
- 1x Plate
- 1x Accessories Pouch

#### Finish & SKU

Brushed Bronze NR251909BZ

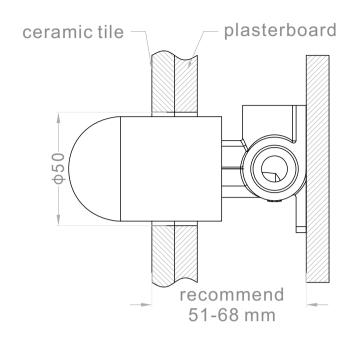
Graphite NR251909GR

**Brushed Gold** NR251909BG

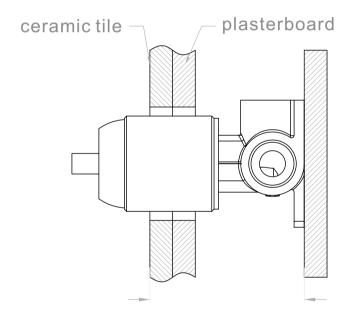
Brushed Nickel NR251909BN

<sup>\*</sup>Dimensions are nominal measurements only.

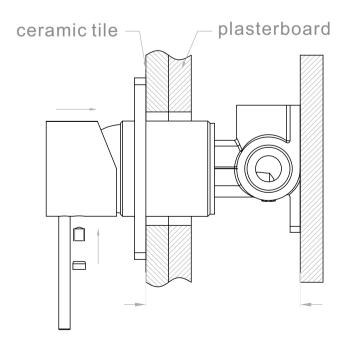
### **Installation Instruction**



- 1. Fix body on noggin and ensure installation depth is 51-68mm from noggin to ceramic tile.
- 2. Connect cold water hose and hot water hose and test for leakage.
- 3.Install plasterboard and ceramic tile after drilling a  $\phi 50$  hole according to above picture.



4. Remove the plastic sleeve of body.



5.Install plate and handle.

# Nero