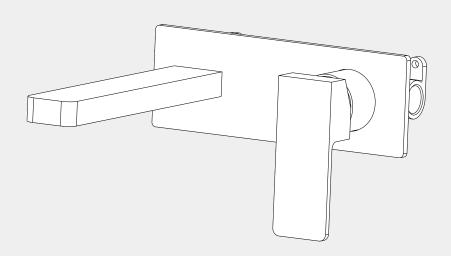
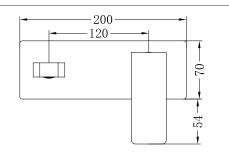
Celia Wall Basin/Bath Mixer

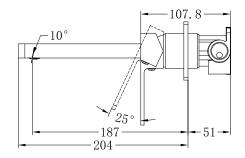




Versions:202401

Drawing





Specifications

Watermark License WM-060073 **Temperature Rating** Min 1°C-Max 75°C

Pressure Rating

Min 150kpa - Max 500kpa

Packaging Includes

- 1x Mixer Body
- 1x Spout 1x Plate
- 1x Handle

Finish & SKU

Chrome NR301507aCH

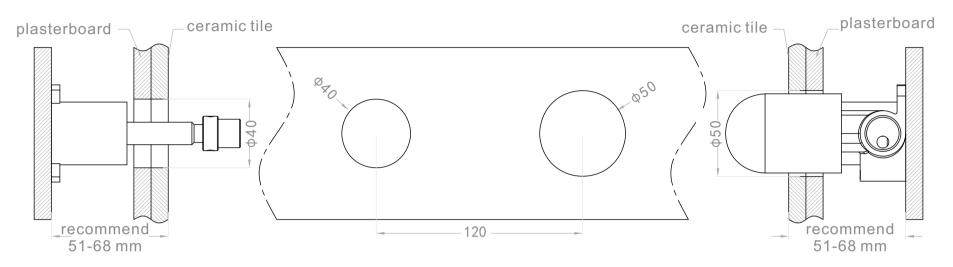


Matte Black NR301507aMB

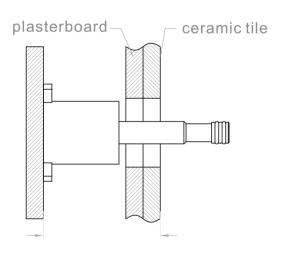


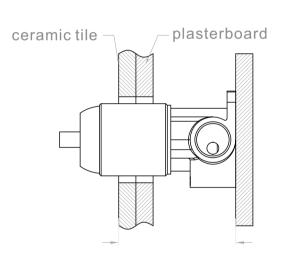
^{*}Dimensions are nominal measurements only.

Installation Instruction

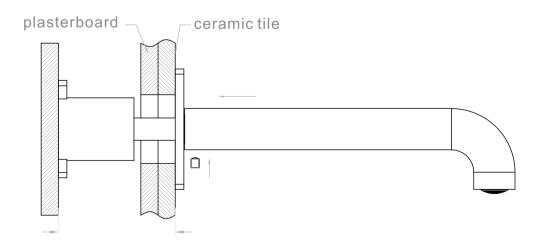


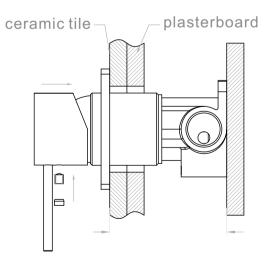
- 1. Fix body on noggin and ensure installation depth is 51-68mm from noggin to ceramic tile.
- 2. Connect cold water hose and hot water hose and conduct water pressure test for leakage.
- 3.Install plasterboard and ceramic tile after drilling a $\phi 50$ and a $\phi 40$ hole according to above picture.





4. Remove the plastic sleeve, grub screw and water testing plug.





5. Install washer, plate, spout and handle.

Nero



